


Ultrasonic Flaw Detector



OmniScan MX2 The Standard in Phased Array, Redefined









- Bright, Large Touch Screen
- New Phased Array and TOFD Modules
- New NDT SetupBuilder Design Software
- New OmniPC Analysis Software

You'll see...

The result of over 10 years of proven leadership in modular NDT test platforms, the OmniScan MX has been the most successful portable and modular phased array test instrument produced by Olympus to date, with thousands of units in use throughout the world.

Building on a Solid Basis

This second generation OmniScan MX2 increases testing efficiencies, ensuring superior manual and advanced AUT application performance with faster setups, test cycles, and reporting, in addition to universal compatibility with all phased array and ultrasound modules: past, present and future. Designed for NDT leaders, this high-end, scalable platform delivers true next-generation NDT performance.

#

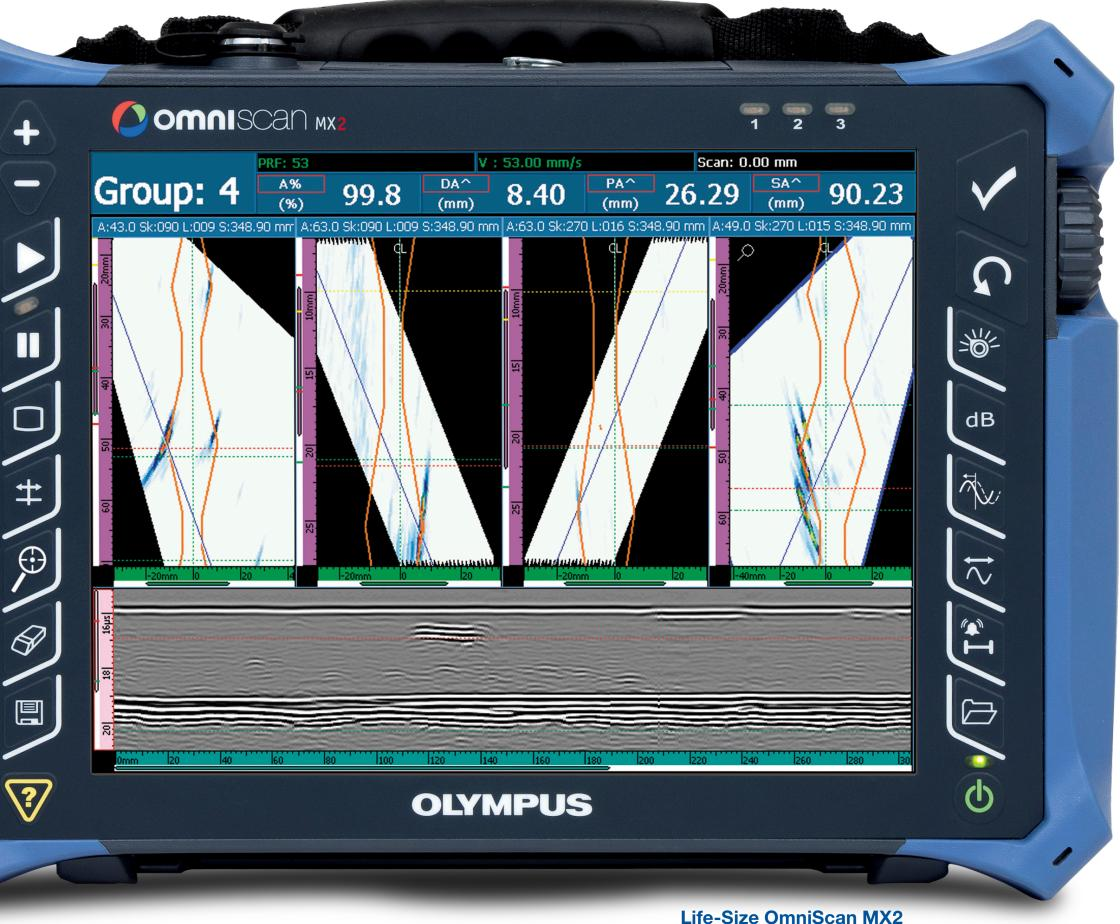
The OmniScan MX2 offers a high acquisition rate and new powerful software features for efficient manual and automated inspection performance—all in a portable, modular instrument.

Faster Is Better!

Powerstart your day the right way with the OmniScan MX2. The OmniScan MX2 simplifies and speeds up the setup process with its intuitive Weld Overlay software feature, so you can start testing immediately. Featuring the industry-standard phased array user interface with faster-than-ever performance, a bigger and brighter 10.4 inch screen, new and unique intuitive touch-screen capabilities, and faster data transfer, enabling you to get to your next inspection quicker.

More than an Instrument **—A Solution Provider**

The OmniScan MX2 is an important part of your inspection solution, and can be combined with other critical components to form a complete inspection system. Olympus offers a complete product range that includes phased array probes, scanners, analysis software, and accessories, all of which are integrated and packaged into rapidly deployable, applicationspecific solutions for quick returns on your investment. In addition, Olympus offers a high-quality calibration and repair service worldwide, that is backed by a team of phased array application experts to ensure that you get the support you need.



The Easiest and Fastest Way to Get the Job Done

Weld Inspection of Small-Diameter Pipes



When coupled with the COBRA manual scanner, the OmniScan flaw detector is capable of inspecting pipes ranging from 0.84 inch OD to 4.5 inch OD. With its very slim design, this manual scanner is able to inspect pipes in areas with limited access.

Pressure Vessel Weld Inspection



A complete inspection of pressure vessel welds can be performed manually, or in a single scan using an OmniScan and a scanner for a turnkey solution. Inspection results are available immediately, enabling you to detect problems with welding equipment and fix them right away.

Your needs...

...Olympus Solutions

Over the last few years Olympus has devoted considerable efforts to create and deploy several complete market solutions to meet customer needs.



Composite Inspection



Olympus offers complete solutions for the inspection of carbon-fiberreinforced polymer structures. These solutions are based on the OmniScan flaw detector, the GLIDER[™] scanner, and dedicated probes and wedges designed for CFRP flat panel and radius inspection.

Corrosion Mapping Inspection



A detector, the GLIDER™ dedicated probes and hed for CFRP flat panel and on. **pection** The OmniScan PA system with the HydroFORM scanner is designed to offer the best inspection solution for the detection of wall-thickness reductions resulting from corrosion, abrasion, and erosion. For this application, phased array ultrasound technology offers superior inspection speed, data point density, and detection.





1PO

Design



NDT SetupBuilder

NDT SetupBuilder design software is an integral part of the Olympus line of automated and semiautomated ultrasonic testing products. NDT supervisors can use NDT SetupBuilder software to simulate the inspection strategy in order to determine the appropriate number of beams and angles. This configuration can be imported to the OmniScan MX2, thereby reducing configuration time and manipulation errors.

Acquisition

OmniScan MX2

The OmniScan MX2 flaw detector provides powerful inspection capabilities for manual and automated applications. It can be used with a full range of probes, scanners, and accessories, making Olympus the provider of choice for petrochemical, aerospace, and other industrial markets.

Analysis

OmniPC

This new software is the most efficient and affordable option for OmniScan data analysis, and features the same analysis and reporting tools provided in the OmniScan onboard software, with the added flexibility to be run on a personal computer.

Modular Instrument

A Platform that Evolves as your Needs Grow

Designed to secure both your current and future phased array investments, the OmniScan MX2 can house any Olympus phased array module, including the reliable, fieldproven models currently available, and next-generation modules. You can be confident to get the most of your investment as specifications will continue to evolve with your needs through constant software updates.

State of the Art PA2 and UT2 Modules

As a world leader in phased array technology, Olympus has just released a new line of modules compatible with MX2 instrument.

PA2

The new phased array offer—led by the new innovative PA2 modules, features multiple improvements, such as:

Best Phased Array and TOFD Signal Quality Ever

- Better signal-to-noise ratio
- More powerful pulsers
- 64 pure gray tone

More Multi-group Capabilities


• Ability to use PA and UT channels simultaneously

General Hardware Improvements

- Higher operating temperatures (45 °C)
- New OmniScan probe connector with guick latch system
- Fanless design
- Extended autonomy on batteries

UT2

The new Conventional Ultrasound module features the same technology of UT channels as the PA2 modules, but offers twice as many channels.




16:128 PA2 32:128 PA2

32:32 PA 32:128PR PA

Product Features

NDT SetupBuilder >

NDT SetupBuilder is a new PC-based software allowing to create inspection setup and visualize beam simulations.



Design

NDT SetupBuilder presents multiple features for easy, fast, and comprehensive inspection strategy elaboration that can directly be imported in the OmniScan MX2.

- Wedge and probe selection can be carried out within the Olympus part database
- Instantaneously simulate beams trajectory in the material
- Visualize and adjust the part, probe, weld, and beams in different views, such as: side, end, top, or 3D
- Represent most commonly inspected materials and parts such as plates, and circumferential or axial welded pipes
- Copy and flip existing groups for quick multiple probe configurations



OmniScan MX2 >

Thanks to its new partners, NDT SetupBuilder and OmniPC, the OmniScan MX2 can be used to perform all steps required for the inspection directly on its large touch screen or be dedicated to calibration and acquisition tasks.




Setup

The most efficient way to create a setup is to perform the simulation in NDT SetupBuilder, and import it directly to the OmniScan. Afterward, only a few operations such as gate and range settings, are required in the OmniScan prior to starting the acquisition. However, with its automatic probe recognition capability the OmniScan MX2 can also be used to create a complete setup using the following features:

- Intuitive wizards to guide the user through every step of the setup creation using the interactive help menu
- Weld Overlay and RayTracing simulation
- Group copy option for fast multiple group configuration

OmniPC >

OmniPC is a new software program that benefits from the same user interface and analysis and reporting features as the OmniScan with the added flexibility to be run on a personal computer.



Calibration

The Calibration Wizard ensures that every focal law in every group is the direct equivalent of a single-channel conventional flaw detector for compliance to codes. The user is guided step-by-step through Velocity, Wedge Delay, Sensitivity, TCG, DAC, AWS, and encoder calibrations. TOFD PCS calibration and lateral wave straightening can now be performed automatically.

Acquisition

The OmniScan MX2 enables easy configuration of inspection parameters for either manual, or one-line, or raster encoded scans. The acquisition is displayed in real time and offers the ability to rewrite data that can be stored within full A-scans, S-scans, and/or C-scans on a hot-swappable SD card or USB 2.0 device.

- Different gate-synchronization capabilities
- New, intelligent layouts for configuring up to 8 groups
- Full-screen mode for visualization at greater distance

Data Analysis

- Data, reference, and measurement cursors for defect sizing
- Extensive Readings database and predefined lists for trigonometry, flaw statistics on axes, volumetric position information, code-based acceptance criteria, corrosion mapping statistics, etc.
- Views are linked for interactive analysis and automatically updated when performing off-line gate repositioning.
- Optimized preconfigured layouts for quick and simple length, depth, and height sizing of flaws.

Data Analysis

With OmniPC, the OmniScan unit can now be used strictly for scanning while analysis is performed simultaneously on a personal computer. This software can also be used in conjunction with extra large screens for increased visibility, and with keyboard shortcuts for faster operations.

Reporting

The OmniScan MX2 and OmniPC can both be used to generate reports with an indication table listing up to eight readings, such as amplitude, position, and size of the defects. The report can also be customized with additional readings and comments specific to each indication, and can be saved as an HTML document. RayTracing tools allow the indication positions to be represented on the weld profile. High-resolution images can be inserted along with all relevant inspection parameters.

OmniScan MX2 Specifications*

OmniScan MX2 Ma	ainframe Specifications	
Overall dimensions (W x H x D)	325 mm x 235 mm x 130 mm (12.8 in. x 9.3 in. x 5.1 in.)	
Weight	3.2 kg (7 lb), no module and one battery	
Data Storage		
Storage devices	SDHC card, most standard USB storage devices, or fast Ethernet	
Data file size	300 MB	
I/O Ports		
USB ports	3	
Speaker out	Yes	
Video output	Video out (SVGA)	
Ethernet	10/100 Mbps	
I/O Lines	1	
Encoder	2-axis encoder line (quadrature, up, down, or clock direction)	
Digital input	4 digital TTL inputs, 5 V	
Digital output	4 digital TTL outputs, 5 V, 15 mA	
Acquisition on/off switch	Remote acquisition enabled TTL, 5 V	
Power output line	5 V, 500 mA power output line (short-circuit protected)	
Alarms	3 TTL, 5 V, 15 mA	
Analog output	2 analog outputs (12 bits) ± 5 V in 10 k Ω	
Pace input	5 V TTL pace input	
Display	·	
Display size	26.4 cm (10.4 in.) (diagonal)	
Resolution	800 pixels x 600 pixels	
Brightness	700 cd/m ²	
Number of colors	16 million	
Туре	TFT LCD	
Power Supply		
Battery type	Smart Li-ion battery	
Number of batteries	1 or 2 (battery chamber accommodates two hot- swappable batteries)	
Battery life	Minimum 7 hours with two batteries	
Environmental Specification	ns	
Operating temperature range	-10 °C to 45 °C (14 °F to 113 °F)	
Storage temperature range	-20 °C to 60 °C (-4 °F to 140 °F) with batteries -20 °C to 70 °C (-4 °F to 158 °F) without batteries	
Relative humidity	Max. 70% RH at 45°C noncondensing	
Ingress Protection Rating	IP54 (MX2 mainframe) IP66 (OMNI-M2 modules)	
Shockproof rating	Drop-tested according to MIL-STD-810G 516.6	
MX2 Module Compatibility	1	
MXU 4.0 and later	OMNI-M2-PA1664	
	OMNI-M2-PA16128	
	OMNI-M2-PA32128	
	OMNI-M2-UT-2CH	
MXU 3.1	OMNI-M-UT-8CH	
MXU All versions	OMNI-M-PA1664	
	OMNI-M-PA16128	
	OMNI-M-PA32128	
	OMNI-M-PA32128PR	
	OMNI-M-PA3232 (200 V)	
MXU-M 3.1 and previous	OMNI-M-PA1664M	

		ONS (Applies to OMNI-M2 modules)	
Overall dimensions $(W \times H \times D)$	226 mm x 183 mm x 40 mm (8.9 in. x 7.2 in. x 1.6 in.)		
Weight	1.6 kg (3.5 lb)		
Connectors	1 Phased Array connector: Olympus PA connector 2 UT connectors: LEMO 00		
Number of focal laws	256		
Probe recognition	Automatic probe recognit	ion	
Pulser/Receiver			
Aperture	32 elements**		
Number of elements	128 elements**		
Pulser	PA Channels UT Channels		
Voltage	40 V, 80 V, and 115 V	95 V, 175 V, and 340 V	
Pulse width	Adjustable from 30 ns to 500 ns, resolution of 2.5 ns	Adjustable from 30 ns to 1,000 ns; resolution of 2.5 ns	
Pulse shape	Negative square wave	Negative square wave	
Output impedance	< 25 Ω	< 30 Ω	
Receiver	PA Channels	UT Channels	
Gain	0 dB to 80 dB, maximum input signal 550 mVp-p (full-screen height)	0 dB to 120 dB maximum input signal 34.5 Vp-p (full- screen height)	
Input impedance	65 Ω	64 Ω in pulse-echo mode 51 Ω in pulse-receive mode	
System bandwidth	0.6 MHz to 18 MHz (-3 dB)	0.26 MHz to 27 MHz (-3 dB	
Beamforming			
Scan type	Sectorial and linear		
Group quantity	Up to 8		
Aperture	32		
Number of elements	128		
Data Acquisition			
Digitizing frequency	400 MHz (12 bits) after interpolation per 4		
Maximum pulsing rate	Up to 10 kHz (C-scan)		
Data Processing			
Number of data points	Up to 8,192		
Real-time averaging	PA: 2, 4, 8, 16 UT: 2, 4, 8, 16, 32, 64		
Rectifier	RF, full wave, half wave +, half wave -		
Filtering	PA Channel: 3 low-pass, 3 band-pass, and 5 high-pass filters. UT channel: 3 low-pass, 6 band-pass, and 3 high-pass filters (8 low-pass filters when configured in TOFD)		
Video filtering	Smoothing (adjusted to probe frequency range)		
Data Visualization	1		
A-scan refresh rate	Real time: 60 Hz		
Data Synchronization	1		
On internal clock	1 Hz to 10 kHz		
On encoder	On 2 axes: from 1 to 65,5	536 steps	
Programmable Time-Co	orrected Gain (TCG)		
Number of points	32: One TCG curve per fo	ocal law	
Alarms			
Number of alarms	3		
Conditions	Any logical combination of gates		
Alarm outputs	2		

** Aperture and number of elements vary with each model. Current shipping models feature 16:64, 16:128, 32:128 configurations.

OLYMPUS NDT INC. is ISO 9001 and 14001 certified *All specifications are subject to change without notice. All brands are trademarks or registered trademarks of their respective owners and third party entities. Copyright © 2012 by Olympus NDT.



www.olympus-ims.com



OLYMPUS NDT INC. 48 Woerd Avenue, Waltham, MA 02453, USA, Tel.: (1) 781-419-3900 12569 Gulf Freeway, Houston, TX 77034, USA, Tel.: (1) 281-922-9300 OLYMPUS NDT CANADA INC. 505, boul. du Parc-Technologique, Québec (Québec) G1P 459, Tel.: (1) 418-872-1155 1109 78 Ave, Edmonton (Alberta) T6P 1L8

OmniScan_MX2_EN_201212 • Printed in the USA • P/N: 920-257-EN Rev. B